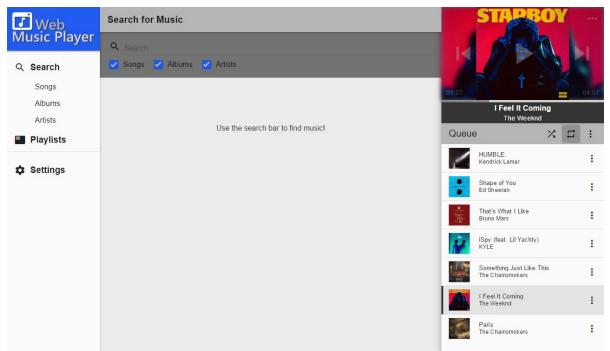
# Web Music Player

### Web Interface

Version 1.0

(12-04-2017)

#### Introduction

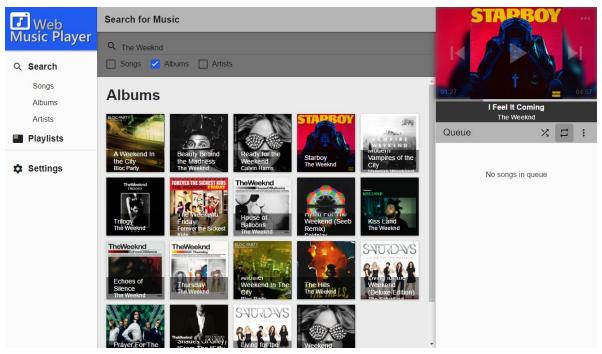


To access the Web Interface simply enter the IP address of the Web Music Player into the address bar of any web browser. If the Pixel Visualizer is running, you can get the IP Address of the Web Music Player by pressing and holding the home button on the remote. From the Web Interface a user can search for music, create playlists and manage the playing queue and controls.

#### **Table Of Contents**

- 1.0 Search for Music
  - 1.1 Play a Song
  - 1.2 Edit Song Details
- 2.0 Play Controls
  - 2.1 Player
  - 2.2 Queue
- 3.0 Manage Playlists
  - 3.1 Create New
  - 3.2 Play/Edit/Delete
- 4.0 Settings
- 5.0 Mobile Controls

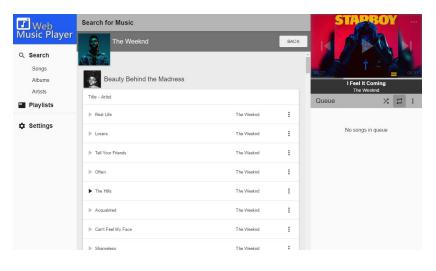
#### **1.0 Search for Music**



Select the 'Search' option from the navigation menu to search for new songs, albums and artists to play or add to playlists. At the top of the page is a text field to enter text and filters to filter the search results. Press the 'Enter' key after entering text to search for different songs, artists and albums that match. Click on any albums or artists to see a breakdown of related songs.

#### 1.1 Play a Song

Songs that have already been played and have a stream associated with them will appear with a solid black play icon next to them. Clicking any song with a solid black play icon will start playing it immediately. If the song doesn't



have a stream associated to it yet, clicking on it will open up the Song Details Window and prompt for a stream source to be selected.

The stream tab of the song details window displays all sources streams can be selected from. A list of streams matching the song details are presented for quick selection or optionally enter a URL manually at the bottom.



#### 1.2 Edit Song Details

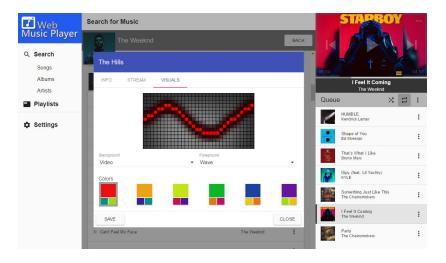
Edit a song's details by selecting 'Edit Details' from the song menu or 'Set Details' if the song has not yet been assigned a stream.

The Song Details Window has three tabs for editing different parts of a song. The 'INFO' tab displays the basic title, artist and album data for a song. All songs must have a unique title-artist combination while the album and album

<b>E</b> Web Music Player	Search for Music		STAP	BOY	***		
Music Player	The Weeknd						
Q Search Songs	The Hills		1 01:34		04:57		
Albums Artists	INFO STREAM VISUALS		I Feel It C The We				
Playlists	The The Hills		Queue	XI	:		
Settings	Artist The Weeknd		HUMBLE. Kendrick Lamar		:		
	Album Beauty Behind the Madness		Shape of You Ed Sheeran		:		
			That's What I Like Bruno Mars		:		
	×		iSpy (feat. Lil Yac KYLE	hty)	÷		
			Something Just L The Chainsmokers	ke This	:		
	SAVE	CLOSE	I Feel It Coming The Weeknd		:		
	In The Night	The Weeknd	Parls The Chainsmokers		:		

artwork fields can be left blank. Clicking the 'Auto Fill' button for the album will try to figure out the album name and/or album artwork given the song title and artist. Album art can optionally be uploaded straight to the Web Music Player or there is a button to select from artwork already uploaded.

The 'STREAM' tab displays information about where a song is played from. Refer to section **1.1 Play a Song** for details on the stream selection tab. The 'VISUALS' tab is shown if the Pixel Visualizer is running and displays



information about how the song is visualized. The background, visualization style and color scheme can all be tweaked from this tab.

#### 2.0 Play Controls

A full set of play controls are available on the right side of the page to control what is currently playing and what is up next to play in the queue.

#### 2.1 Player

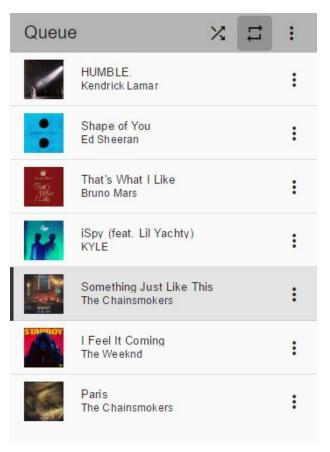
At the top is the player section which shows what is currently playing. From here a user can skip to the next track, move back to the previous, scrub through the time of the song, play and pause the song, as well as click the edit button for editing the song details.

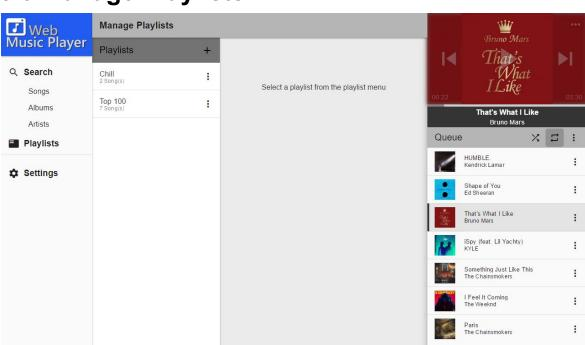
## 01:21 MEMORIES DO NOT OPEN 04:07

The Chainsmokers

#### 2.2 Queue

At the bottom is the queue, which shows what songs are currently set to play next. The queue can be shuffled, set to repeat or cleared from the queue menu. Clicking on a song will cause it to start playing and songs can be removed from the song menu.



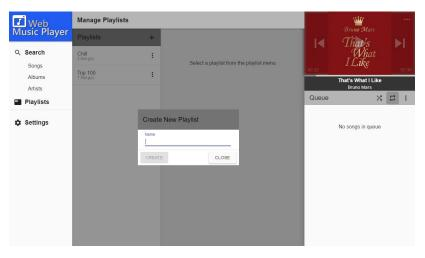


Select the 'Playlists' option from the navigation menu to open up the playlist manager. On the left side of the page is a list of currently saved playlists. Clicking a playlist will open up the tracklist on the left side of the page.

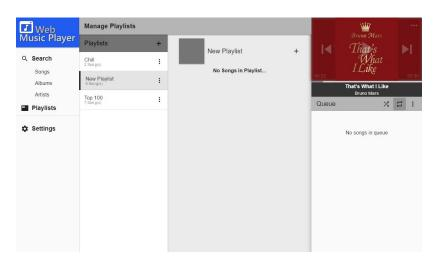
#### 3.0 Manage Playlists

#### 3.1 Create New

Create a new playlist by clicking the '+' icon at the top of the playlist list header. Enter a name for the playlist and then click 'Create' to create it.



Songs can be added to a playlist by clicking the '+' icon at the top of the playlist track list. Songs can also be added from the search page by selecting 'Add to Playlist' from the song menu.



#### 3.2 Play/Edit/Delete

A playlist can be copied to the queue, change names or deleted from the playlist menu.

<b>Web</b> Music Player	Manage Play	lists				100	1		
Music Player	Playlists +		Top 100		+			1	
Q Search	Chill 2 Song(s)	:	Title - Artist		-		1 miles	1	
Songs Albums	New Playlist 0 Song(s)	:	► HUMBLE.	Kendrick La	:		MBLE.		03:03
Artists	<b>Top 100</b> 7 Song(s)	Play	Shape of You	Ed Sheeran	:	Queue	ck Lamar	=	:
Settings		Edit Name	▶ That's What I Like	Bruno Mars	:	HUMBLE. Kendrick Lama	r		:
			▶ iSpy (feat. Lil Yachty)	KYLE	÷	Shape of You Ed Sheeran			:
			Something Just Like This	The Chains	:	That's What I Bruno Mars	Like		:
			► I Feel It Coming	The Weeknd	÷	iSpy (feat. Lil KYLE	Yachty)		÷
			▶ Paris	The Chains	:	Something Ju The Chainsmo	st Like This kers		:
						I Feel It Comi The Weeknd	1g		:
						Paris The Chainsmo	cers		:

#### 4.0 Settings

<b>J</b> Web Music Player	Setting	IS						
Music Player	Power							
Q Search	U	On	SHUT DOWN	- 1				
Songs	Audio Volum	ne		- 1				
Albums	•		•	- 1			-	
Artists	Audio Outpu	ıt		_				
Playlists	J	AUX	-		Queue	X	1	
Settings	ψ	USB			No sor	ngs in queue		
		HDMI				3 1		
	*	Bluetooth						
	Bluetooth							
	*	No Bluetooth Device	SCAN					
	Plugins							
	You Tub	YouTube	● ↑ ↓					
	SOUNDCLOU	SoundCloud	● ↑ ↓					

Select the 'Settings' option from the navigation menu to open up the settings menu. System related settings include setting the output volume, setting where the audio will be output, scanning and connecting to bluetooth speakers and remotely shutting down the entire system. Plugin configuration can also be accessed from the settings menu. The order of the plugins can be changed as well as setting if they should be enabled or disabled.

#### **5.0 Mobile Controls**

<b>U</b> Web Music Player	ic	Search for Music	: =1	≡ Se	THE CHIRDWORKES
୍ Search	Artists	Songs 🗹 Albums	Artists	Sor	
Songs Albums		Songs		Son <sup>02:47</sup>	PARIS 03:48 Paris
Artists		Title - Artist		Title - Queue	The Chainsmokers
Playlists	The Wee	► The Hills	The Wee	► Th	Shape of You Ed Sheeran
🌣 Settings	Coldplay	Hymn for the Weekend	Coldplay		That's What I Like Bruno Mars
	The Wee	► The Morning	The Wee		iSpy (feat. Lil Yachty) KYLE
	The Wee	Can't Feel My Face	The Wee	See 1	Something Just Like T The Chainsmokers
	a The Wee	▶ The Party & the After Pa.			IFeel It Coming The Weeknd
	The Wee	▶ In The Night	The Wee		Paris The Chainsmokers

When viewing the from a device with a small screen width, the navigation menu to the left and the play controls to the right are minimized. The panels can be viewed by tapping on their respective icons in the top header. These panels can be pulled up from anywhere in the application.